

What is the UBI User Hub?

The *UBI User Hub* is a centralized location for accessing the UBI modules and applications. From the User Hub, you can access *any* module you have security to access whether it resides in the UBI Reporting (QlikView AccessPoint) or UBI Analytics (Qlik Sense Hub) platform.

You can also view the fields that are available in each selected module or search for a field to see where it is used. Plus, there's a sheet to *view* a list of *all* the UBI apps/modules, allowing you to see what else is available and being used, and another sheet to review general statistics for UBI usage.

Where do I access it?

Open and bookmark this link: https://ubihub.admin.virginia.edu/

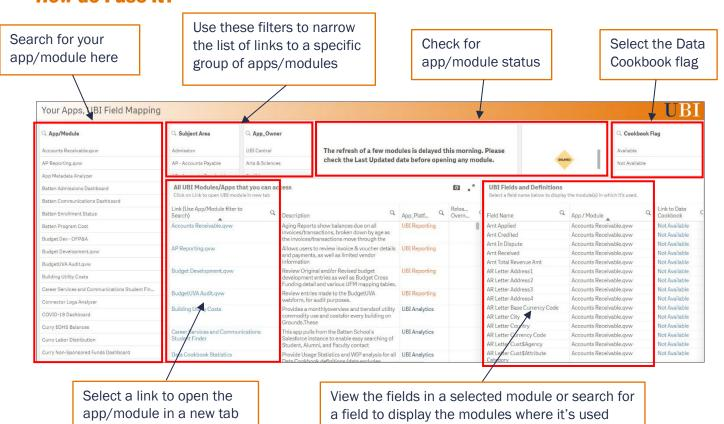
The above link takes you directly to the *Your Apps, UBI Field Mapping* sheet within the Hub. From here, you can open any module or app you have the security to access.



You can also access the User Hub through the UBI Qlik Sense Hub in the Everyone Stream.

- Open the <u>UBI Qlik Sense Hub</u>.
- Select the Everyone Stream.
- Click the UBI User Hub thumbnail.

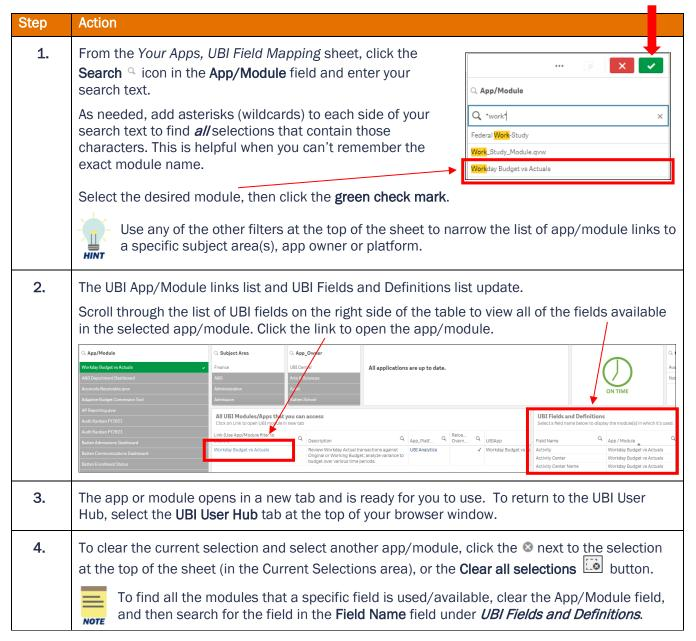
How do I use it?



UNIVERSITY VIRGINIA

UBI User Hub - Quick Reference Guide

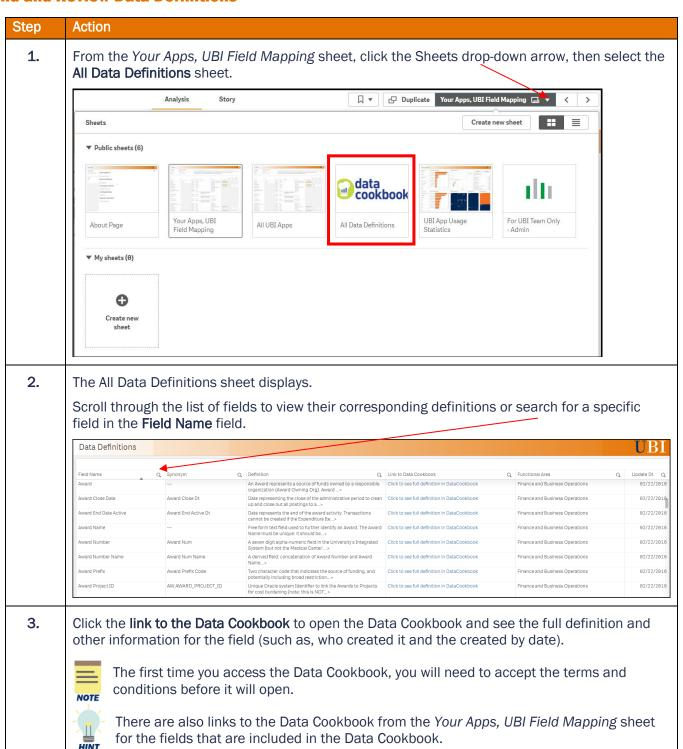
Search for and Open an app/module



View all Available Apps

Step	Action
1.	From the Your Apps, UBI Field Mapping sheet, click the Next Sheet button.
2.	The All UBI Apps sheet displays listing all of the available apps/modules and includes data such as, last updated, last opened, and number of logins in the past 90 days for each module.
3.	Search on the desired filters to narrow the list of apps/modules. You can see the UBI groups you belong to in the Groups you are a member of field at the top of the screen.

Find and Review Data Definitions





For additional help navigating the UBI User Hub, see the <u>UBI Analytics Quick Reference</u> on the UBI Community.