

## **UVA FINANCE**

Introduction to Budgeting at UVA



## Introduction to Budgeting at UVA | Course Objectives

After completing this course, you will **understand the following**:

- The goal of Adaptive Planning
- The goal of Workday
- How Adaptive Planning and Workday interact
- Security Levels and Access
- The purpose of each type of Input Sheet
- How to Navigate Input Sheets
- Adaptive Planning Reports
- Workday Reports for Budgeting
- Qlik Sense Reports for Budgeting





# Introduction | Key Terminology

Workday Term	Definition
Financial Budget	The financial condition and strategic and administrative plans of an organization that include information on sources, uses, activities, and purposes or goals. An estimation of sources and uses over a specified future time period and is usually compiled and re-evaluated on a periodic basis.
Position Budget	Adaptive Planning has a Compensation Sheet to budget compensation and fringe benefits at the Position level. There is the option of using a Placeholder if you want to budget for a position that is not yet filled. Workday HCM data will come into the Adaptive sheets but is for informational purposes only.
Ledger	Ledgers store university transactions from journal entries used for managerial and external reporting. The ledger includes accounts for assets, liabilities, net position, revenues, and expenses also known as the FDM (this is the UVA chart of account). In WD, there is an Actuals, Commitments, and Obligations ledger
Spend Category	Identifies and categorizes the specific type of spend for a transaction and provides a sub- classification of the ledger account to provide more granularity for reporting.
Revenue Category	Identifies and categorizes the specific type of revenue for a transaction. Provides a subclassification of the ledger account to provide more granularity for reporting.





## Introduction | Key Terminology

Workday Term	Definition
Payroll Obligations	Payroll Obligations are journals created to earmark funds for salary expenses in future fiscal periods. Workday Payroll Obligations are for filled positions.
Payroll Costing Allocation	The process of identifying and assigning payroll-related costs to specific FDM values and worktags. Adaptive and Workday do not push or pull this information between systems.

The following terms are Workday Terms you will hear, but do not relate to your Budget:

Payroll Commitments	Payroll Commitments refer to vacant positions only.
Budget Date	A Workday term unrelated to the Budget. This term is used to capture the date of a transaction – also often referred to as the "date incurred".





# Introduction | Adaptive Planning and Workday



Budget development activities and strategic planning

- Detailed Budget Models with additional budget information, including commentary
- Current-year Forecasting capabilities
- Multi-Year Planning capabilities
- Scenario Modeling capabilities

FDM

**Actuals** 

Non- Payroll Commitments

**Obligations** 

**Annual Budget** 

Revised Annual Budget



Day-to-day operational activities

- Source transaction details, such as Purchase Order information, worker-related information (HCM), etc.
- Workday only consumes the original budget and latest forecast version for the current year

OFP&A
Provost
Administrative Associate Dean
Budget Officer

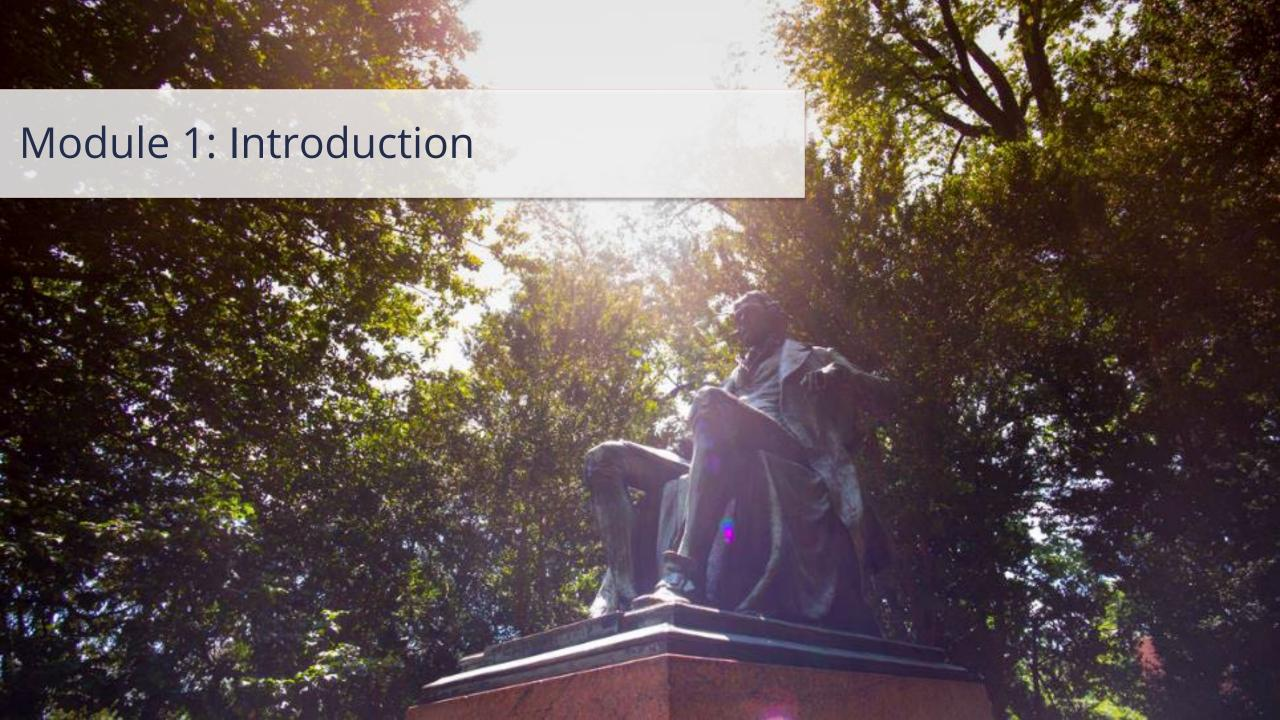
Unit Budget Manager



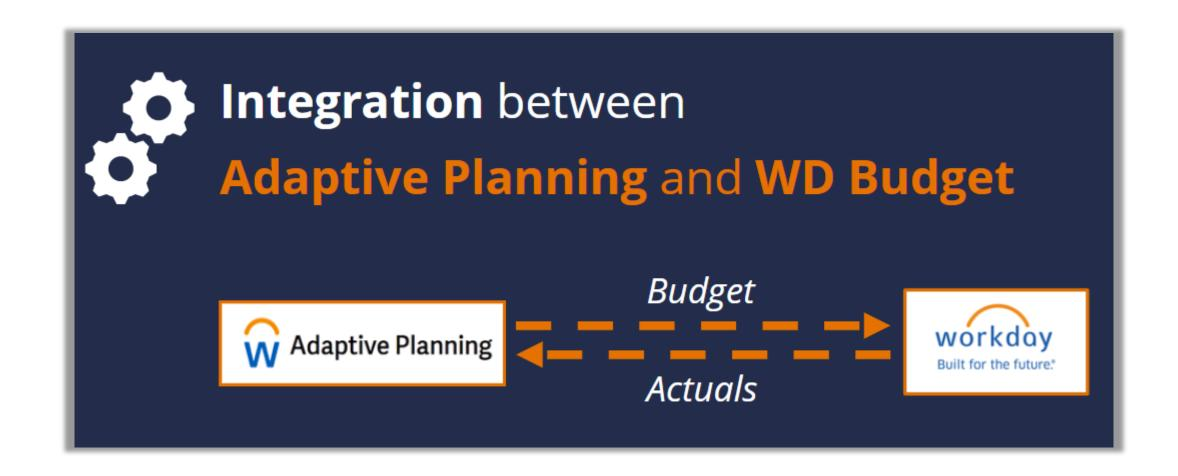
Fiscal Tech Faculty Member Department Chair







# Introduction | Integration





# Introduction | Integration

#### Workday → Adaptive



Actuals come into Adaptive after month-end



Workday Chart of Account



**HCM** Data

#### Adaptive → Workday:



Financial budget goes nightly



Position budget weekly on Monday morning



#### Access

To request access to Adaptive or modify your existing Adaptive access, create a **System Access Request** in Workday:

List all the Cost Centers/Cost Center Hierarchies to which you need to be given access.

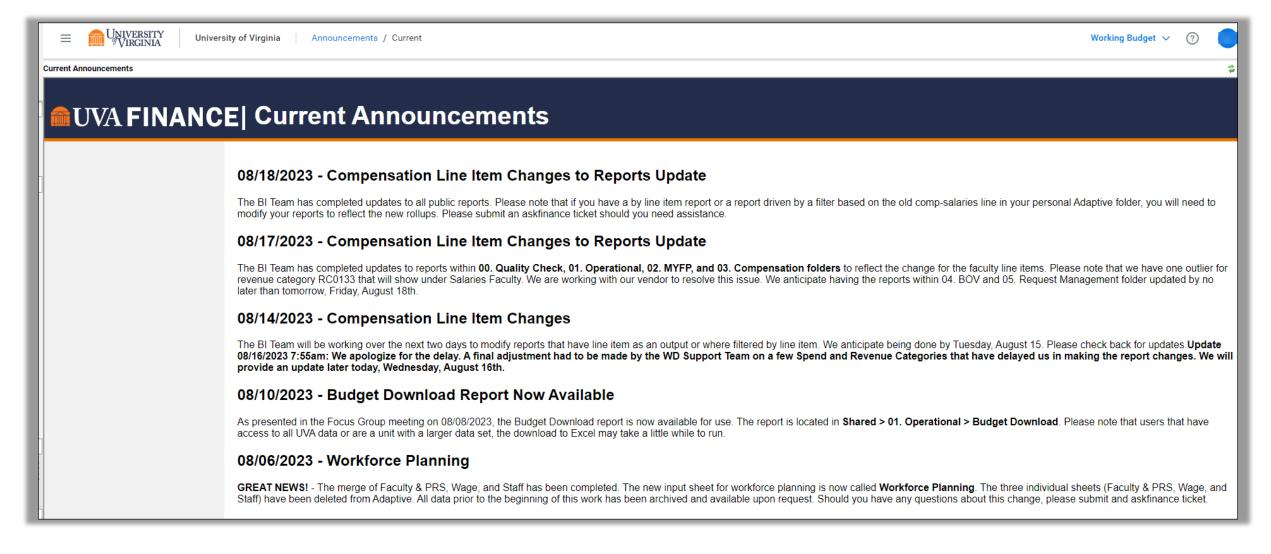
For instructions on submitting a System Access Request, click on the Resources link in the upper right corner of the screen and then select the Quick Reference Guide.

Workday Role: Finance Reporting Viewer

Should be automatic if you have another Finance Role in Workday.

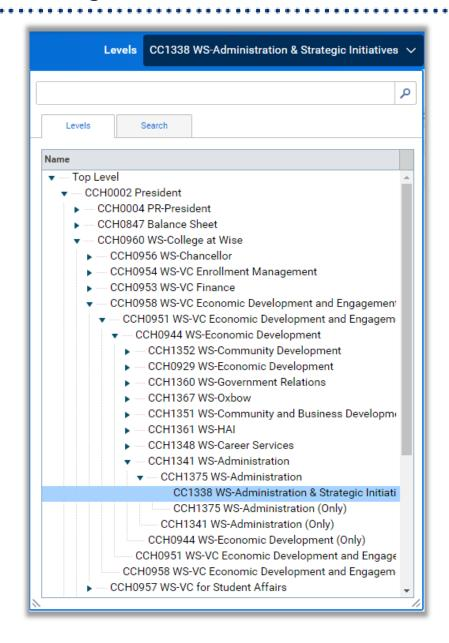






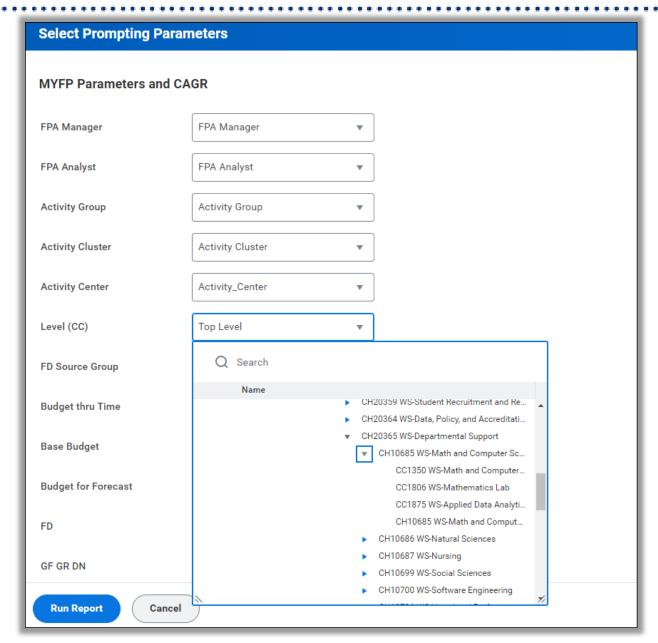


















## Adaptive Planning | Input Sheets

Input Sheets
Workforce Planning
Non-Compensation Input
Revenue Input
Transfers
Recovery Management
MYFP and Scenario Planning
Fund Balance
Unit MYFP and Scenario Analysis Spend and Revenue Parameters
Scenario Planning - Out Year Expense Activity
Scenario Planning - Out Year Revenue Activity
Requests
Compensation Requests
Non-Comp Requests
Revenue Requests
Reference Sheets
Central Allocations (OFP&A)
DNU - Foundation Data
Fundriver Data
HCM Reference Data
Internal Debt Service Payments

Sheet Name	Purpose
Workforce Planning	Personnel related expenses (Faculty, University and Classified Staff, and Wage employees)
Non-Compensation Input	All non-personnel related expenses
Revenue Input	All revenue planning
Transfers	All transfers data
Recovery Management	Manage recoveries



## Adaptive Planning | MYFP and Scenario Planning Sheets

Input Sheets
Workforce Planning
Non-Compensation Input
Revenue Input
Transfers
Recovery Management
MYFP and Scenario Planning
Fund Balance
Unit MYFP and Scenario Analysis Spend and Revenue Parameters
Scenario Planning - Out Year Expense Activity
Scenario Planning - Out Year Revenue Activity
Requests
Compensation Requests
Non-Comp Requests
Revenue Requests
Reference Sheets
Central Allocations (OFP&A)
DNU - Foundation Data
Fundriver Data
HCM Reference Data
Internal Debt Service Payments

Sheet Name	Purpose
Fund Balance	Calculation sheet for beginning and ending balances
Unit MYFP and Scenario Analysis Spend and Revenue Parameters	Sheet to enter in university parameter overrides. Option to enter in scenario modeling parameters
Scenario Planning – Out Year Expense Activity	Dollar adjustments to budget for expenses
Scenario Planning – Out Year Revenue Activity	Dollar adjustments to budget for revenues



## Adaptive Planning | Request Sheets

Inp	ut Sheets
Workforce P	anning
Non-Comper	sation Input
Revenue Inp	ut
Transfers	
Recovery Ma	nagement
МҮ	FP and Scenario Planning
Fund Balanc	•
Unit MYFP a	nd Scenario Analysis Spend and Revenue Parameters
Scenario Pla	nning - Out Year Expense Activity
Scenario Pla	nning - Out Year Revenue Activity
Re	quests
Compensation	on Requests
Non-Comp R	equests
Revenue Req	uests
Ref	erence Sheets
Central Alloc	ations (OFP&A)
DNU - Found	ation Data
Fundriver Da	ta
HCM Referen	nce Data
Internal Debt	Service Payments

Sheet Name	Purpose
Compensation Requests	Request sheet for compensation expenses
Non-Comp Requests	Request sheet for non-compensation expenses
Revenue Requests	Request sheet for revenue



## Adaptive Planning | Reference Sheets

Input Sheets
Workforce Planning
Non-Compensation Input
Revenue Input
Transfers
Recovery Management
MYFP and Scenario Planning
Fund Balance
Unit MYFP and Scenario Analysis Spend and Revenue Parameters
Scenario Planning - Out Year Expense Activity
Scenario Planning - Out Year Revenue Activity
Requests
Compensation Requests
Non-Comp Requests
Revenue Requests
Reference Sheets
Central Allocations (OFP&A)
DNU - Foundation Data
Fundriver Data
HCM Reference Data
Internal Debt Service Payments

Sheet Name	Purpose
Central Allocations	Reference sheet for centrally loaded data
DNU – Foundation Data	Reference sheet for foundation data
Fundriver Data	Reference sheet for fundriver data
HCM Reference Data	HCM data loaded into Adaptive by position
Internal Debt Service Payments	Reference sheet with debt payments loaded from Treasury

## **Adaptive Planning | Overview of Sheets**

Input Sheets
Workforce Planning
Non-Compensation Input
Revenue Input
Transfers
Recovery Management
MYFP and Scenario Planning
Fund Balance
Unit MYFP and Scenario Analysis Spend and Revenue Parameters
Scenario Planning - Out Year Expense Activity
Scenario Planning - Out Year Revenue Activity
Requests
Compensation Requests
Non-Comp Requests
Revenue Requests
Reference Sheets
Central Allocations (OFP&A)
DNU - Foundation Data
Fundriver Data
HCM Reference Data
Internal Debt Service Payments

Sheet Name	Purpose			
Workforce Planning	All personnel related expenses			
Non-Compensation Input	All non-personnel related expenses			
Revenue Input	All revenue planning			
Transfers	All transfers data			
Fund Balance	Calculation sheet for beginning & ending balances			
Unit MYFP and Scenario Analysis Spend and Revenue Parameters	Sheet to enter in university parameter overrides. Option to enter in scenario modeling parameters			
Scenario Planning – Out Year Expense Activity	Dollar adjustments to budget for expenses			
Scenario Planning – Out Year Revenue Activity	Dollar adjustments to budget for revenues			
Compensation Requests	Request sheet for compensation expenses			
Non-Comp Requests	Request sheet for non-compensation expenses			
Revenue Requests	Request sheet for revenue			
Central Allocations (OFP&A)	Reference sheet for centrally loaded data			
DNU – Foundation Data	Reference sheet for foundation data			
Fundriver Data	Reference sheet for fundriver data			
HCM Reference Data	HCM data loaded into Adaptive by position			
Internal Debt Service Payments	Reference sheet with debt payments loaded from Treasury			

## Adaptive Planning | Input Sheets: Compensation and Non-Compensation



# Compensation Input Sheet (Workforce Planning):

- Faculty & PRS
- Staff
- Wage

#### **Examples:**

- An unfilled position
- A professor
- A University Staff Salary Increase
- Annual Work Periods for Faculty & PRS
- Compensation expenses to a spendable gift placeholder



#### **Non-Compensation Input Sheet:**

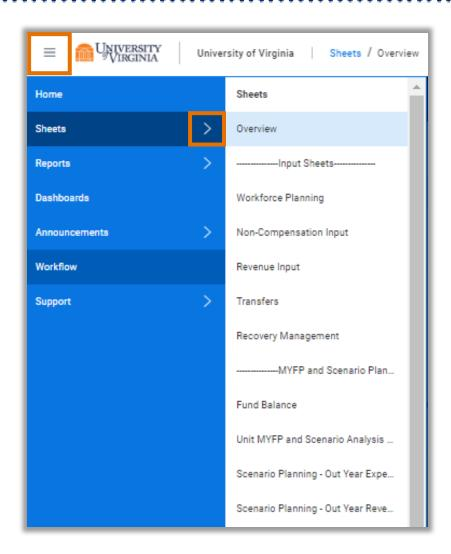
#### **Examples:**

- OTPS
- Undergraduate Financial Aid
- Graduate Financial Aid
- Utilities











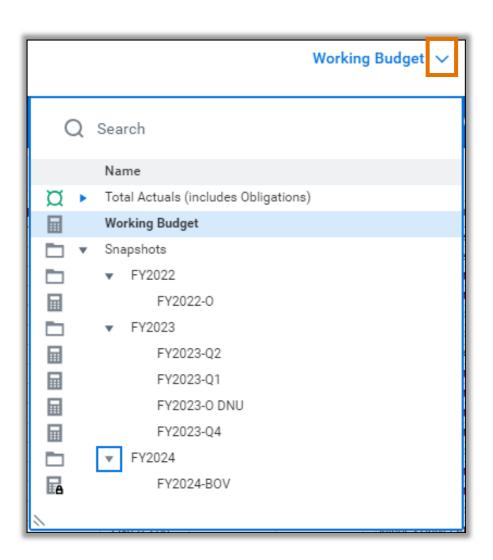


Version and Level:





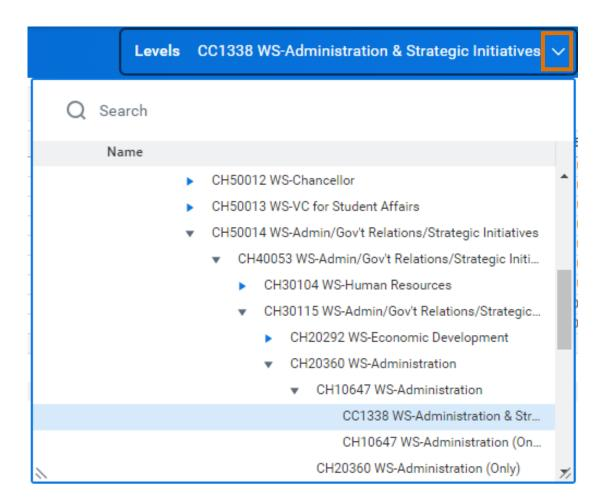
Version and Level:















Toolbar icons:











Sheet Columns:

LINE\_ITEM

Salaries University Staff





REF: EMP START REF: EMP END REF: HCM SALARY REF: CURRENT YEAR ANNUAL SAL REF: NEXT YEAR ADJ % REF: NEXT YEAR SAL W ADJ





Sheet Columns:

**NOTES** 

05.31.22-TRAINING-ESP





FY2022	FY2023	FY2024	FY2025	FY2026	FY2027	FY2028
50,000	50,000					
50,000	50,000					



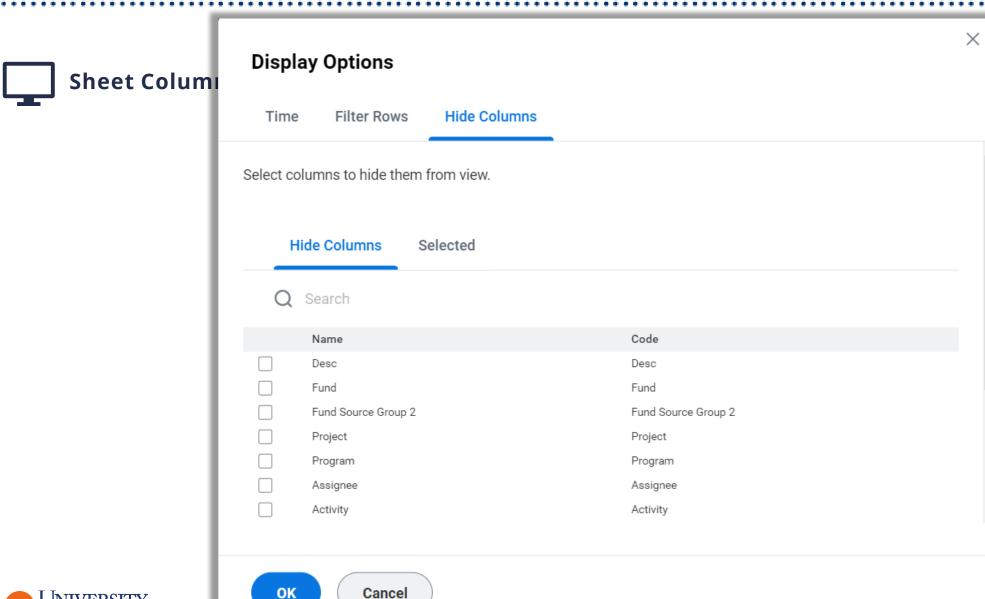




DESC	✓ GIFT GRANT DESIGNATED	FUND	$\leftarrow$		SOURCE GROUP 2	PROJECT	PROGRAM	FUNC
	DN001237 WS-Local Operations	FD002 Unrestricted Local	rund	FDHO	2 Private Unrestricted			FN005 Co
Total								

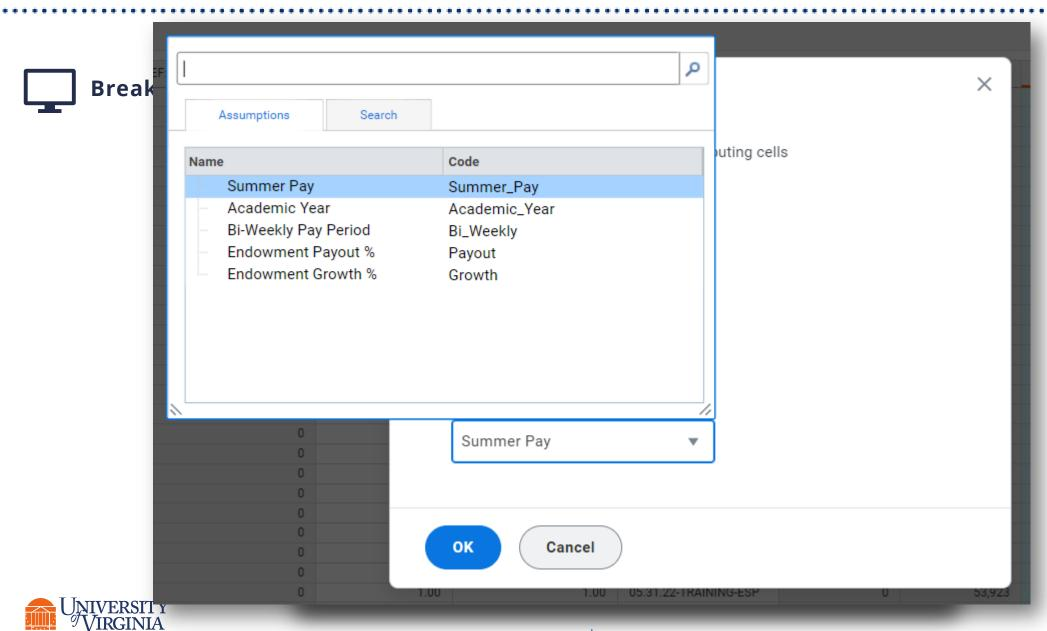






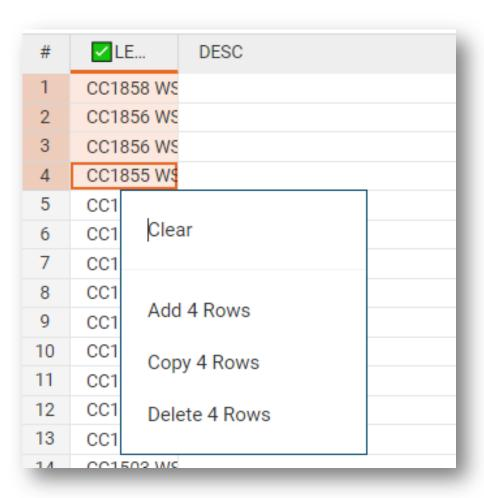








Sheet Rows:

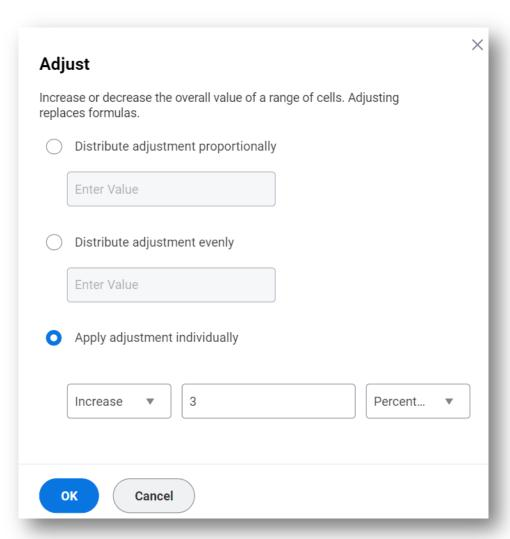








FY2023 10,000 5,000 5,000 12,101



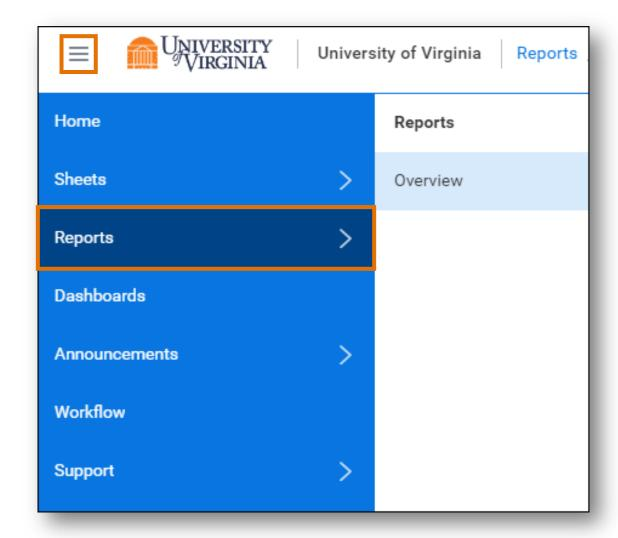






## Adaptive Planning | Reports Navigation

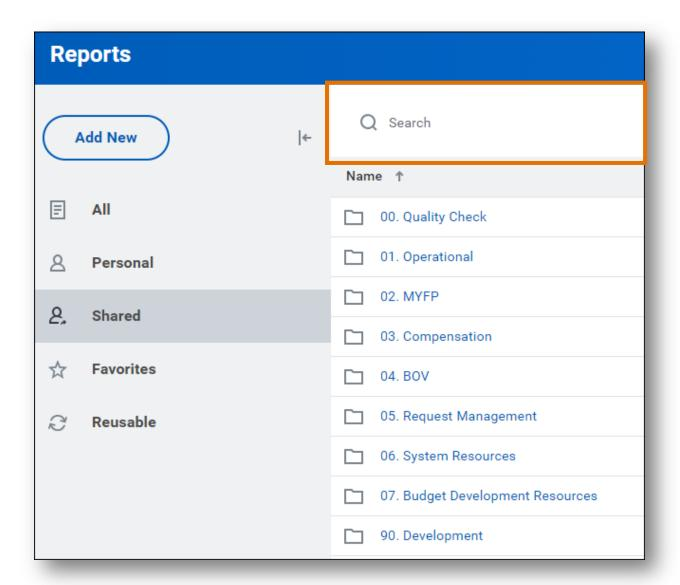






### Adaptive Planning | Reports Navigation



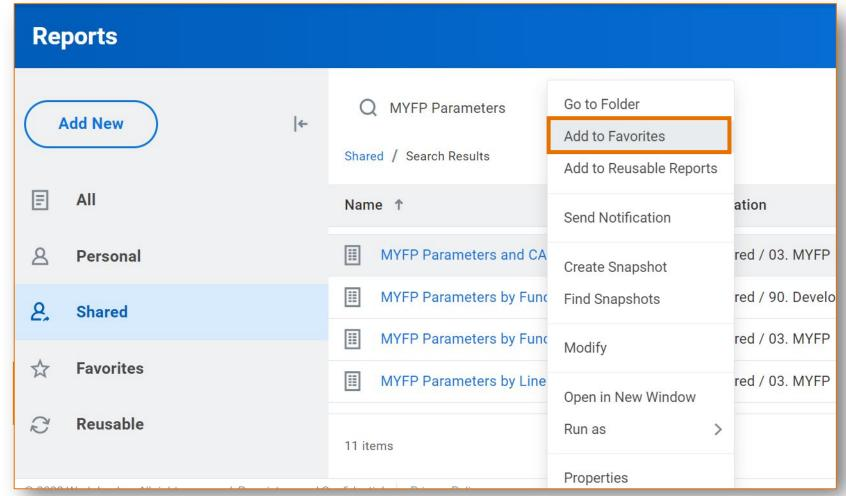






# Adaptive Planning | Reports - Navigation

#### Adding to Favorites:

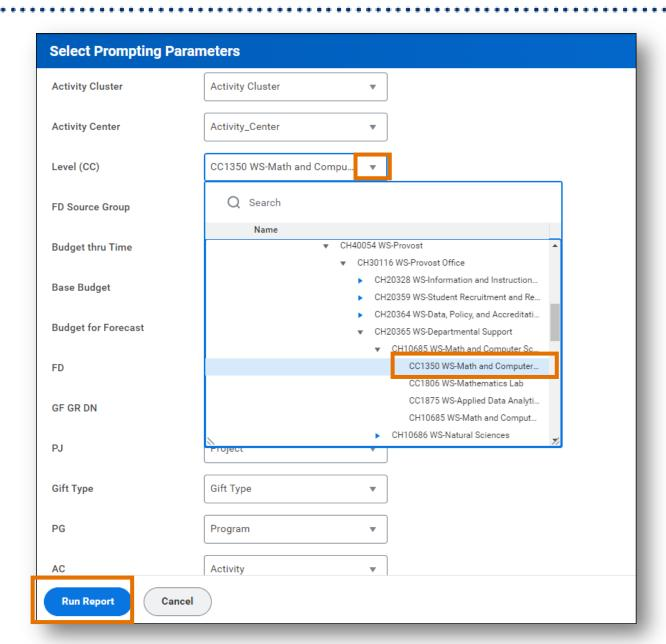






### Adaptive Planning | Reports Navigation









#### Adaptive Planning | Reports - Navigation

Toolbar Icons:





#### Adaptive Planning | Reports - Navigation

### **Drillable Fields:**







2,500

2,500

2,500

2,500

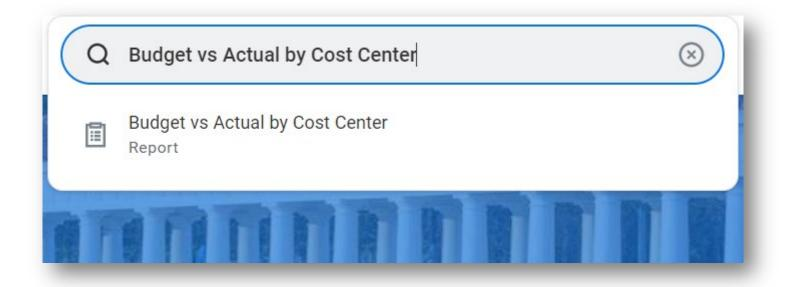
# Workday | Budget Reports Overview

Workday Report	Purpose
Budget FDM Report	This report provides Line Item Detail of Financial or Position Plan Budgets.
Budget vs Actual by Cost Center	This report <b>summarizes Budget vs. Actuals data by Cost Center</b> . Data is provided for Commitments + Obligations + Actuals as well as the Original + Working Budget. This report provides Cost Center, Gift/Grant/Designated and accounting worktags. This report can be filtered by worktags and the data is drillable.
Fund Balance by Assignee	This report <b>shows beginning, current, and projected Fund Balance as well as a variance to budget by Assignee</b> . Data is provided for FYTD Actuals, Commitments + Obligations as well as the Original or Working Budget. This report provides Assignee, Gift/Grant/Designated and accounting worktags. This report can be filtered by worktags and the data is drillable.
Fund Balance by Cost Center	This report provides a beginning year balance (Ledger 3999) and a roll-forward projected ending balance based on FYTD Actuals, Obligations, and Commitments. It also includes the budget for FY variance analysis. It includes Fund, Gift, Grant, and Designated detail.
Position Budget vs Actual	This report <b>provides Budget vs. Actual data by Position for both Job Management and Position Management compensation expenses.</b> This report does not include revenue or non-compensation expenses. This report includes an expansion hierarchy that allows drill-through by Cost Center, Employee and Spend Category.
Position Employee Budget vs Actual	This report <b>provides Budget vs. Actual data by Employee.</b> This report does not include revenue or non-compensation expense data. This report can be filtered by worktag (i.e. Cost Center) to see all Employees or filtered by a specific Employee. This report includes additional employee attributes such as Academic Track Type.
Sources and Uses Budget vs Actual with Balances	This report <b>summarizes Budget vs. Actuals data by Sources and Uses Line Items.</b> Data is provided for Commitments + Obligations + Actuals as well as the Original + Working Budget. This report can be filtered by Worktags and the data is drillable.



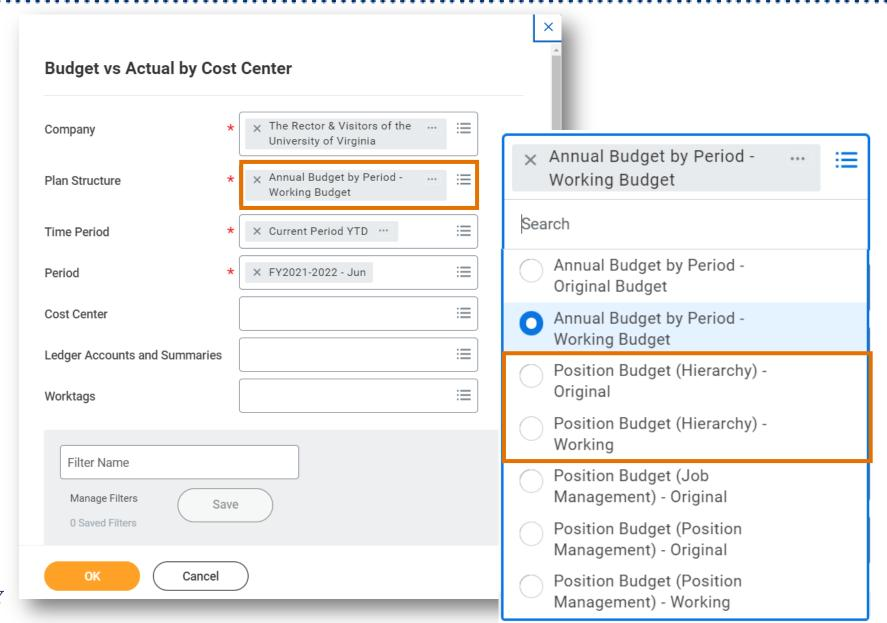


### Workday | Report Navigation





#### Workday | Report Navigation

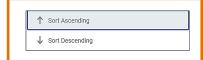






#### Workday | Report Navigation

Below are the key report functionalities in Workday:



**Sort -** Sorting is a process of arranging data in a meaningful order (i.e., in Ascending or Descending order) to analyze information more effectively.



**Filter -** Filters can be used to narrow down data and view only required information in the report.



**Prompt -** Prompt is the filter criteria that displays when you run a report. It allows you to choose the filter criteria by which you would like to narrow down the information.



**Charts -** Charts icon can be used to convert a data from a table format to a chart format or vice-versa. You can reset the data displayed as per your requirements.





**Download/Print -** Download a report in a PDF or an Excel format. Once you export a report in a PDF, you can print it easily using the print command.



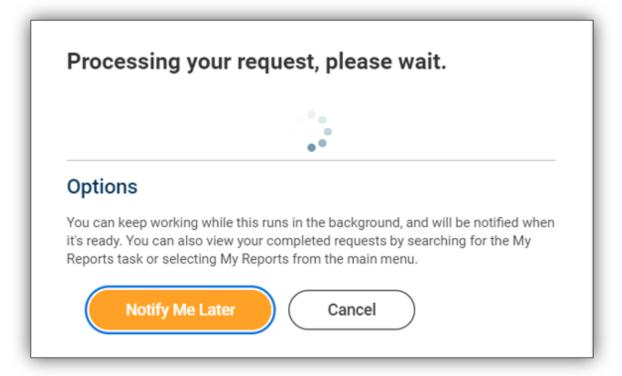
**Change Selection -** You can reset the initial parameters of the report. If you have converted your data to a chart, this icon will also appear in the top right corner of the chart, allowing you additional configuration options.



# Workday | Report Notifications



- **Report Notification** When your report includes a huge volume of data, it might take a while for Workday to generate the report.
  - You will see a pop-up notification asking you if you would like to be notified when the report is ready for you to view or if you would prefer to stay on the page and wait for the report results.
  - You can choose the Notify me Later option and continue with other work. Once the report is ready, you will receive a notification in Workday to view the report.







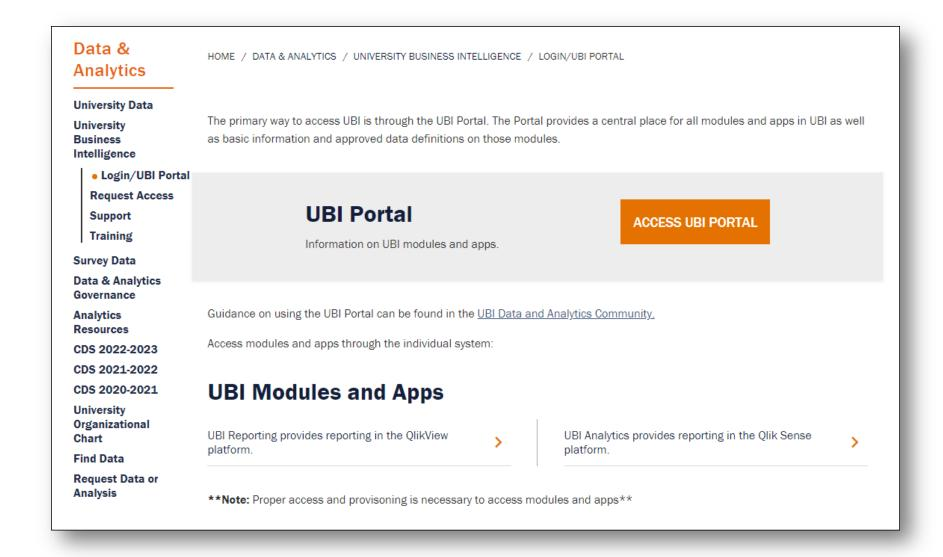
# **Qlik Sense** | Budget Reports Overview

Workday Report	Purpose
Workday Budget vs Actuals	The Workday Budget vs Actuals app in UBI can be used to supplement the Adaptive and Workday budget reports. The app contains the financial budgets, obligations and commitments, and actuals. All will be updated nightly. UBI allows users more flexibility to customize reports to meet their units specific reporting needs and use of the various FDM worktags.





#### **Qlik Sense** | Budget Reports Overview







#### **Qlik Sense** | Budget Reports Overview

