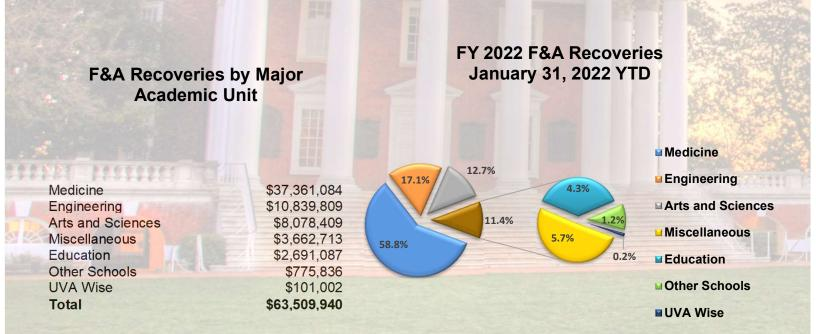
UNIVERSITY VIRGINIA

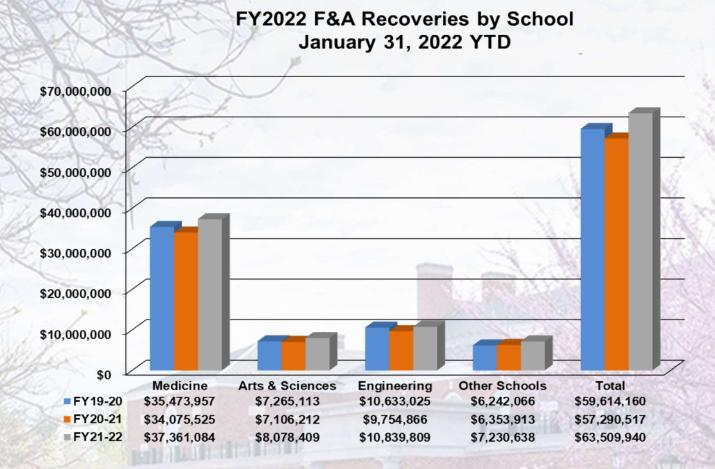
Office of Financial Planning & Analysis F&A Summary Report Fiscal Period: July 1, 2021 through June 30, 2022 Current Period: January 31, 2022

Key Data Points

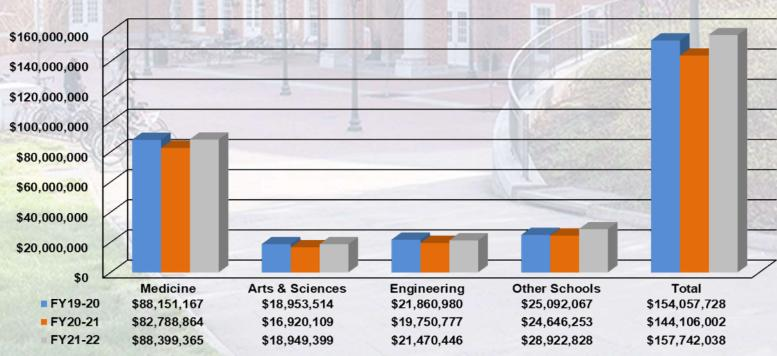
- As of January FY2022, Modified Total Direct Cost base research spending was \$157.7M, up from \$144.1M or 9.5% in January FY2021. (See comparision table page 4 and base graph page 2)
- Modified Total Direct Cost YTD spending on grants with the current 61.5% F&A rate was \$84.0M which generated \$51.3M in F&A recoveries. (See YTD information table page 4)
- F&A recoveries were \$63.5M as of January FY2022 (up 10.9% from prior period FY2021), \$6.2M more than the \$57.3M recovered for the same period in FY2021. (See comparision table page 4)
- The effective rate as of January YTD FY2022 was 40.3%, up from 39.8% in January FY2021. (See comparision table page 4)
- We projected a 2.85% increase in F&A for FY2022 based on FY2021 actual F&A recovered. The full year projection for FY2022 totaled \$96.7M.



- 1 -



FY2022 Base by School January 31, 2022 YTD

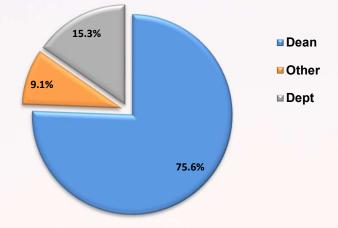


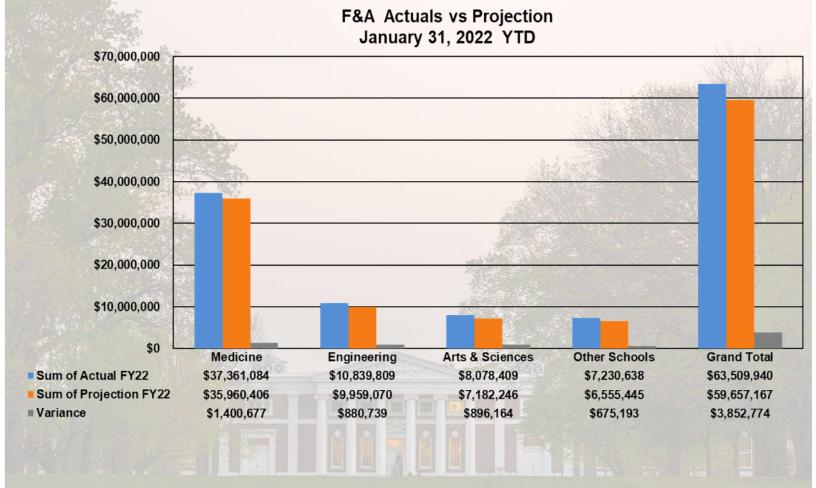
Major Categories for F&A Distribution

Dean
Other
Dept
Total

\$48.007.433
\$5,754,497
\$9,748,010
\$63,509,940







- 3 -

Sponsored Project Expenditures - YTD F&A Base by Burden Schedule Year-to-Date January 31, 2022

Category	YTD Base	F&A	Effective Rate	Percent of Base	Percent of F&A
Ltd 8% Total	12,495,884	584,218	4.7%	7.9%	0.9%
OR-Off grounds Total	8,471,183	2,108,410	24.9%	5.4%	3.3%
New OR-On Total	84,010,570	51,264,484	61.0%	53.3%	80.7%
No F&A Total	14,857,618	30,591	0.2%	9.4%	0.0%
Old OR-On Total	7,115,923	4,084,995	57.4%	4.5%	6.4%
Other Total	\$28,577,809	\$5,336,241	18.7%	18.1%	8.4%
UVA Academic Total	\$155,528,987	\$63,408,938			
Wise Total	\$2,213,051	\$101,002	4.6%	1.4%	0.2%
Grand Total	\$157,742,038	\$63,509,940			

Sponsored Project Expenditures - YTD F&A Base by Burden Schedule Previous Period Comparison (FY2021 vs FY2022)

Base	FY21	FY22	Change in \$'s	% Change
Full Organized Research Rate (Old and New Rate)	\$82,840,491	\$91,126,493	\$8,286,003	10.0%
Full OR Off-grounds	\$7,656,760	\$8,471,183	<mark>\$8</mark> 14,423	10.6%
Limited to 8% F&A	\$12,136,180	\$12,495,884	\$359,705	3.0%
Zero F&A Rate	\$13,928,923	\$14,857,618	\$928,694	6.7%
Other Rates	\$26,307,794	\$28,577,809	\$2,270,014	8.6%
UVA Academic Total	\$142,870,147	\$155,528,987	\$12,658,840	8.9%
SW VA Total	\$0	\$0	\$0	0%
Wise Total	\$1,235,855	\$2,213,051	\$977,196	79.1%
Total Base	\$144,106,002	\$157,742,038	\$13,636,036	9.5%
F&A	\$57,290,517	\$63,509,940	\$6,219,423	10.9%
Effective Rate	39.8%	40.3%		
Total Sponsored Expenditures	\$244,757,176	\$262,204,073	\$17,446,897	7.1%

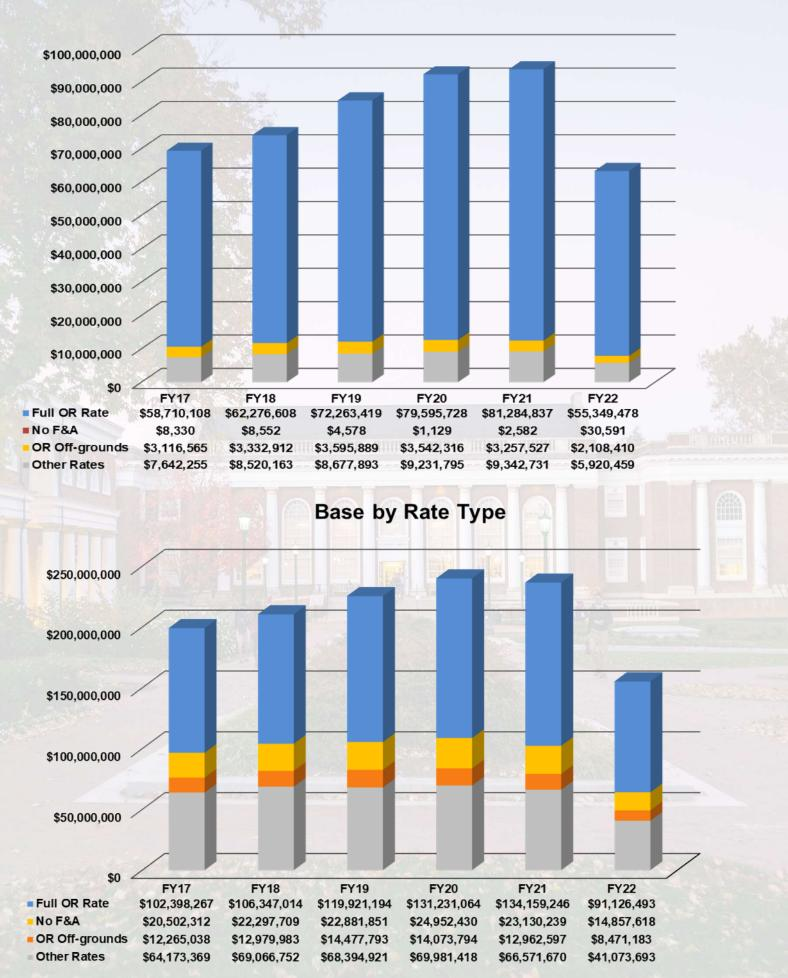
Note: Base numbers are net of exclusions for MTDC bases, thus: Base+F&A ≠ Total Sponsored

F&A Effective Rate By School

School	Effective Rate
School of Architecture	16.7%
School of Arts & Sciences	42.6%
Frank Batten School of Leadership and Public Policy	22.9%
School of Education and Human Development	20.4%
Diversity Office	29.1%
School of Data Science	11.5%
School of Engineering and Applied Science	50.5%
Library	6.5%
School of Law	16.6%
McIntire School of Commerce	24.2%
School of Medicine	42.3%
School of Nursing	47.0%
Office of the President	8.1%
Office of the VP and Provost	37.0%
VP for Research	1.4%
Student Affairs	4.2%
UVA College at Wise	4.6%
UVA Effective Rate Total	40.3%

Note: Effective rate is calculated using F&A recoveries divided by MTDC bases (F&A/MTDC)

F&A by Rate Type



F&A Approved by DHHS for FY22 Through FY23

Operations & Maint.	17.8%
Departmental Admin.	13.0%
Building Depreciation	7.1%
Spons. Programs Adm.	5.0%
Equipment Depr'n	4.5%
General Administration	4.0%
ITS in Dept. Admin.	4.0%
Library	2.3%
Total F&A Rate	61.5%

Library 2.3% **Operations & Maint.** 17.8% Interest Expense 3.8% ITS in Dept. Admin. **Department Admin.** 4.0% 13.0% General Admin. 4.0% Building Spons. Depreciation Programs 7.1% Adm. Equipment 5.0% Library Depr'n 4.5%

Components of F&A Rate for FY22

Operations & Maint.
Departmental Admin.
Building Depreciation
Spons. Programs Adm.
Equipment Depr'n
General Administration
ITS in Dept. Admin.
Interest Expense